**Mustafa Kemal Üniversitesi Ziraat Fakültesi Dergisi** Journal of Agricultural Faculty of Mustafa Kemal University Araştırma Makalesi | Research Article Geliş Tarihi: 17.01.2016 Kabul Tarihi: 31.03.2016

# The Effect of Organic Priming with Marigold Herbal Tea on Seeds Quality in Aji Pepper (*Capsicum baccatum* var. pendulum Willd.)

Kazım Mavi

Mustafa Kemal Üniversitesi, Ziraat Fakültesi, Bahçe Bitkileri Bölümü, 31000, Hatay

#### Abstract

The influence of priming (KNO<sub>3</sub>, *Patula* and *Erecta*) on the germination percentage, mean germination time, germination index, seedling emergence, mean emergence time, seedling weight and emergence index investigated in which harvested during five different developmental stages (D1, D2, D3, D4 and D5) of *C. baccatum* var. *pendulum* pepper seeds. The seeds were harvested at various stages of development based on fruit skin colour. The results revealed that physiologically mature seeds (after D3 stage) showed higher seed quality and performance. The greatest advantage of priming was observed at seed stages D2 and D3. Particularly, *Patula* treatment at the D2 stage resulted in 10% higher germination, 4-day faster mean germination time, 15% higher seedling emergence rates, 52 mg heavier seedling weights, and higher emergence index with respect to untreated seeds. Consequently, *Patula* priming, an inexpensive, organic, eco-friendly and simple technique, has been proposed to improve seed quality in Aji pepper. In addition, priming had minimal effect on lower average emergence time, higher seedling weight and emergence index for seeds in the D4 and D5 stages.

Key words: Development stages, organic priming, pepper seedling, mass maturity, priming agents

## Çan Biberinde(*Capsicum baccatum* var. *pendulum* Willd.) Tohum Kalitesi Üzerine Kadife Çiçeği Bitki Çayı ile Yapılan Organik Primingin Etkisi

#### Özet

Çan biberinde (*C. baccatum* var. *pendulum*) farklı tohum gelişim aşamalarındaki (D1, D2, D3, D4 ve D5) tohumların kalitesini organik priming (KNO<sub>3</sub>, *Patula* and *Erecta*) tekniği ile arttırılması hedeflenen çalışmada çimlenme oranı, ortalama çimlenme süresi, çimlenme indeksi, çıkış oranı, ortalama çıkış süresi, fide yaş ağırlığı ve çıkış indeksi belirlenmiştir. Gelişim safhaları meyve dış rengine göre sınıflandırılmıştır. Sonuçlar fizyolojik olgun (D3'den sonra) tohumların tohum kalitesi ve performansının daha yüksek olduğunu göstermektedir. Primingin en önemli avantajı D2 ve D3 gelişim dönemlerindeki tohumlarda tespit edilmiştir. Özellikle *Patula* uygulaması kontrole göre D2 gelişim dönemindeki tohumlarda çimlenme oranını %10 arttırmış, ortalama çimlenme süresini 4 gün kısaltmış, çıkış oranını %15 arttırmış, yaş fide ağırlığını 52 mg artırmış ve çıkış indekisinde de artışa sağlamıştır. Bu nedenle, *Patula* priming ucuz, organik, çevre dostu ve basit uygulanabilir bir yöntem olarak çan biberinde tohum kalitesini atırmada etkili bir teknik olarak bulunmuştur.

Key words: Tohum gelişimi, organik priming, biber fidesi, kütle olgunluğu, priming ajanı

#### Introduction

The Capsicum genus includes 30 species with different plant habitats, flowers, and

fruits. Five *Capsicum* species (*Capsicum annuum* L., *C. baccatum* L., *C. chinense* Jacq., *C. frutescens* L., *C. pubescens* Ruiz & Pav.)

have been cultivated worldwide. Capsicum baccatum var. pendulum (Willd.), commonly referred to as "Aji or Peruvian hot pepper", is one of the five cultivated species in this genus (Jarret, 2007). Optimal pepper seed germination and seedling emergence occur at 25-28 °C. Under sub-optimal temperatures, low-level seed germination is a common problem for pepper seedling farmers during late winter and early spring worldwide. C. *baccatum* is important for genetic material of low temperature emergence (Gerson and Honma, 1978). The mother plant is an important component for seed quality development in fleshy fruit species, such as (Capsicum baccatum) Aji. Aji seed development has been rarely studied compared with cultivars of *Capsicum* annuum.

Organic farming has been put forward as a positive response to these issues and concern by encouraging the organic material use at all stages of farming. Organically produced seeds and seedlings should be used in organic farming, i.e. seeds should not be synthetic treated with materials like pesticides, pelleting and priming agents (Groot et al., 2004). To promote seed priming, the use of organic materials, such as herbal tea, and salts, such as KNO<sub>3</sub>, is efficient for germinating pepper seeds at low temperatures (Sachs et al., 1980; Mavi et al., 2013). Furthermore, the stage of seed maturation is a significant aspect of germination performance at lower temperatures and responses to priming treatment (Olouch and Welbaum, 1996). Improved germination performance has been observed in well-grown seeds under stress temperatures compared with seeds harvested during the early and late stages; however, priming had greater effects at early harvest stages (e.g., premature seeds). Consequently, priming is a beneficial technique for increasing germination and the uniformity of heterogeneously well-grown seed lots in melon (Olouch and Welbaum, 1996). Organic seeds and seedlings should be used in organic farming, and priming is also important for organic production. Primed

onion and carrot seeds showed greater seedling emergence than non-primed seeds when cultivated on organic soils (Groot et al., 2004). In this study, the effect of salt (KNO<sub>3</sub>) and organic (*Patula, Erecta*) priming on the germination, seedling emergence and seedling growth of Aji pepper seeds was examined using seed lots harvested at five different fruit maturity stages.

# Material and Methods

# Seed material

Plants of the Aji pepper cultivar 'Çan' (Capsicum baccatum var. pendulum) were grown between March and October in Hatay in 2011. The methods for cultivating these plants were similar to those of George (1985) for the entire developmental stage. Sixty fruits were harvested at five different development stages (D1 green, D2 mature green, D3 breaker, D4 mature and D5 over mature). The fruit skin colour at each development stages was measured using a Minolta CR200. The skin colour was expressed as L, a, b, C and hue angle (H). The seeds were manually collected from the fruit and dehydrated over mesh trays under shadow for 2 days at 25 °C and 45-50% RH.

The seed moisture contents were determined using the high-temperature oven technique (130 °C, 1 h) for fresh seeds. After drying, the seeds (6.8 and 7.8 % moisture content) were stored at 5 °C in plastic containers until priming was conducted. The seed weight (g) was determined after weighing on a precision balance (0.0001 g) using 8 × 100 seeds. The initial viability of the lots was determined using a standard germination test.

# Seed treatment with herbal tea and osmopriming

Marigold flowers of the *Tagetes patula* and *T. erecta* species were growed and gathered in our experimental field. The petals of these flowers were extracted and dehydrated for 10 days under shadow at room temperature. The distinct colours of the flowers of *T. erecta* and *T. patula* are orange and yellow and dark red, respectively. The flower petals were dried and stored in glass jars in the laboratory prior to treatment. A total of 4 g of the dried petals were brewed in 1000 ml of boiling, distilled water, followed by cooling, and this herbal tea was used as an organic priming solution (Mavi, 2014). The names of species of Erecta and Patula were used to classify the organic priming applications. To compare salt priming to organic priming, 3% KNO3 was used in the present study.

As described in Mavi (2014), the harvested seeds from each group were primed over dampened filter paper using 18 ml of priming solution at 25 °C for 24 h in the dark in 15-cm Petri dishes. During priming, the Petri dishes were covered with plastic film to avoid water loss. The seeds subjected to priming treatments were subsequently washed with tap water and subjected to surface dried.

# Germination and seedling emergence tests

Following priming, the germination test was conducted for 3 replications of 50 seeds over 20 cm×20 cm germination paper for 14 days at 25 °C. Germination was determined when the radicle reached 0.2 cm. Based on Maguire (1962) and Ellis et al. (1980), the germination index and mean germination time (MGT) were calculated using daily counts.

To examine emergence, 3 replications of 50 seeds were used for each treatment and each development stage. The seeds were sown at a 1 cm depth in peat moss packed into plastic boxes (30 cm length, 19 cm width and 5 cm depth). The emergence tests were cultivated inside the growing cabinet at 23 ± 2 °C for 24 days. Emergence was considered when the hypocotyl hook showed on the compost surface, and emerged seedlings were recorded daily. The emergence index and mean emergence time (MET) were calculated according to Maguire (1962) and Ellis et al. (1980), respectively. After a sufficient number of emerged seedlings reached stability, destructive harvesting was performed on 21 random and normally grown seedlings of each treatment to

determine the seedling performance. Fresh and dry (under 80 °C for 24 h) seedlings were recorded as mg/plant.

## Statistical analysis

SPSS was used for data analysis. Statistical significance for primed and control seeds were evaluated using Percentages were arcsine transformed prior to analysis and were present the untransformed data in the tables and figures.Duncan's multiple tests, with  $p \le 0.05$  at each developmental stage.

# **Results and Discussion**

Hue angle (*H*) and *L* decreased while *a*, reflecting a colour change from green to red, increased in the same stages, but Croma (*C*) and *b* were not affected change. The original colours of the fruit skins are shown in Table 1. The seed moisture content declined from 59 % at D1 to 37 % at the D5 development stage (Figure 1). After drying, the seed moisture contents were changed from 7.8 % to 6.8 % (Table 2). The seed weight progressively increased with maturity, and reached mass maturity at D3 with 5.6 g (Figure 1).

Seed moisture content was changed between 65% and 51% depending on the priming treatment and developmental stages. Total germination for unprimed seeds was 2 % at the D1 stage. Thereafter, this rate increased from 46 % to 94 % between stages D2 and D4 in unprimed seeds. Priming treatments weren't changed total germination. Priming with Patula increased the germination index and decreased the mean germination time at all development stages, except D1. Priming treatments resulted in a significant ( $p \le 0.05$ ) increase in the germination index and a decrease in the mean germination time at all development stages. The germination index reflects the strength of a seed to germinate as an exceptional indicator of seed vigour, demonstrating that higher the germination index value the greater the vigour of the seed. The germination index was higher in

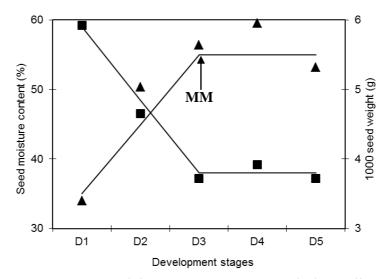
#### Mavi, 2016 | MKÜ Ziraat Fakültesi Dergisi, 21(1):31-39

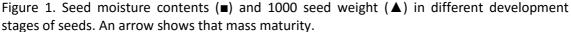
the treated seeds compared with unprimed seeds (Table 2).

Table 1. Fruit skin colour in different developmental stages described by means of L, a, b, chroma (C) and hue angle (H)

| Development |      |       |      |      |       |          |
|-------------|------|-------|------|------|-------|----------|
| stages      | L    | а     | b    | С    | Н     | Original |
| D1          | 65.6 | -17.3 | 49.8 | 52.8 | 109.1 | *        |
| D2          | 68.5 | -9.3  | 55.9 | 56.8 | 99.4  | 1        |
| D3          | 65.6 | 9.4   | 59.9 | 61.2 | 81.1  | 1        |
| D4          | 52.3 | 36.5  | 44.1 | 57.3 | 50.2  | <b>9</b> |
| D5          | 47.8 | 40.5  | 37.0 | 55.0 | 42.3  | 5        |

Çizelge 1.Farklı gelişim safhalarındaki meyvelerin L, a, b, kroma(C) ve hue açı(H) renk değeri ortalamaları Development





Şekil 1. Tohum gelişim safhalarına bağlı olarak tohum nem içeriği (■) ve 1000 tohum ağırlığı (▲) değişimleri, MM kütle olgunluğunu göstermektedir.

Emergence and MET are shown in Table 3. All priming methods increased emergence percentages at the D2 stage. While unprimed seeds emerged 45%, *Patula*-primed seeds emerged 60 % at this stage. The maximum effect was determined using *Patula* (91 %) priming at the D3 stage. Because of increasing seed quality, the effect of priming was decreased at stages D4 and D5. MET was also decreased in primed seeds at stages D2 and D3, except for *Patula* priming at the D2 and D3 stages (Table 3).

| Stages | Treatment        | SMC (%) | Germination (%) | MGT (days) | Germination Index |
|--------|------------------|---------|-----------------|------------|-------------------|
|        | Control          | 7.8     | 2               | 13.00      | 0.11              |
| D1     | KNO₃             | 59.0    | 1               | 3.00       | 0.33              |
|        | Patula           | 64.0    | 3               | 6.00       | 0.26              |
|        | Erecta           | 65.0    | 5               | 7.00       | 0.29              |
|        | Control          | 7.2     | 46 a            | 9.91 a     | 1.39 b            |
| D2     | KNO₃             | 56.0    | 23 b            | 7.97 b     | 0.85 b            |
| DΖ     | Patula           | 57.0    | 54 a            | 5.70 c     | 2.61 a            |
|        | Erecta           | 55.0    | 56 a            | 5.88 c     | 2.66 a            |
|        | Control          | 7.1     | 84 a            | 7.96 a     | 3.21 b            |
| D3     | KNO₃             | 52.0    | 62 b            | 5.50 b     | 3.10 b            |
| 03     | Patula           | 52.0    | 90 a            | 4.62 c     | 5.40 a            |
|        | Erecta           | 52.0    | 86 a            | 4.62 c     | 4.94 a            |
|        | Control          | 6.8     | 94 a            | 7.08 a     | 4.16 b            |
| D4     | KNO₃             | 54.0    | 90 a            | 4.24 b     | 5.67 a            |
| 04     | Patula           | 53.0    | 96 a            | 4.20 b     | 6.43 a            |
|        | Erecta           | 51.0    | 93 a            | 4.03 b     | 6.45 a            |
|        | Control          | 7.0     | 88 a            | 5.65 a     | 4.54 b            |
| D5     | KNO <sub>3</sub> | 53.0    | 92 a            | 3.95 b     | 5.98 a            |
| 50     | Patula           | 53.0    | 94 a            | 4.37 b     | 6.15 a            |
|        | Erecta           | 51.0    | 94 a            | 4.24 b     | 6.31 a            |

Table2. Seed moisture content (smc), germination (%), mean germination time (MGT) and germination index in different developmental stages of primed and unprimed seed lots *Çizelge 2. Farklı gelişim safhalarındaki prime edilmiş tohumların tohum nemi (%) çimlenme oranı (%), ortalama çimlenme süreleri (gün) ve çimlenme indeksleri* 

Table 3. Seedling emergence (%) and mean emergence time (MET) in different development stages in primed and unprimed seed lots

Çizelge 3. Çıkış oranları ve ortalama çıkış süreleri

| Stages | Treat.           | Emer. (%) | MET (days) |  |
|--------|------------------|-----------|------------|--|
|        | Control          | 45 b      | 13.36 a    |  |
| 50     | KNO₃             | 52 ab     | 11.99 b    |  |
| D2     | Patula           | 60 a      | 14.18 a    |  |
|        | Erecta           | 52 ab     | 11.72 b    |  |
| D3     | Control          | 75 bc     | 13.32 a    |  |
|        | KNO <sub>3</sub> | 69 c      | 11.44 b    |  |
|        | Patula           | 91 a      | 13.02 a    |  |
|        | Erecta           | 83 ab     | 11.59 b    |  |
|        | Control          | 92 ab     | 11.25 b    |  |
| D4     | KNO₃             | 93 ab     | 12.34 a    |  |
|        | Patula           | 89 b      | 11.24 b    |  |
|        | Erecta           | 100 a     | 10.87 b    |  |
| D5     | Control          | 91 a      | 11.38 a    |  |
|        | KNO₃             | 91 a      | 9.20 c     |  |
|        | Patula           | 93 a      | 11.37 a    |  |
|        | Erecta           | 84 b      | 10.80 b    |  |
|        |                  |           |            |  |

The seedling fresh weight and emergence index are shown in Figures 2 and 3. Unprimed and primed seeds showed significant differences at all stages (p < 0.05). The emergence index increased as an effect of the treatments, particularly, the seedling fresh weight of KNO<sub>3</sub>-primed seeds was better than unprimed group at all development stages. Also *Patula* and *Erecta* priming were higher than unprimed seeds in D2 and D3.

Mass maturity was observed at the D3 stage, and the seeds showed the maximum seed weight at this stage (Figure 1). Nascimento et al. (2011) observed similar results, showing that physiological maturity occurred at 60-70 days after anthesis, when the fruits appeared light red in *C. baccatum* var. *pendulum* cv. Mari.

Seed development and seed priming have been extensively examined in pepper cultivars of *C. annuum* (Sanchez et al., 1993; Demir and Ellis, 1994; Vidigal et al., 2011), however few studies have been conducted in cultivars of *C. baccatum* var. *pendulum*. It has been determined with this present study that D4 and D5 stages are the best stages in term of seed quality in *C. baccatum*. Pagamas and Nawata (2008), reported that elevated temperatures are a critical factor in seed development and quality during this stage of chili pepper (*C. annuum* cv. Shishito).

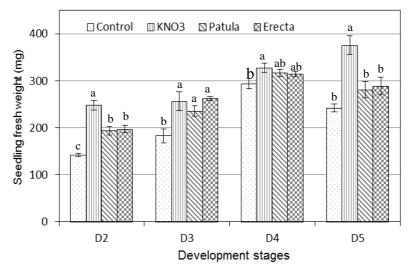


Figure 2. Mean seedling fresh weight (mg) of primed and unprimed seeds (P > 0.05). Different letter in same development stage is statically significant.

Şekil 2. Farklı gelişim safhalarındaki prime edilmiş ve edilmemiş tohumların fide yaş ağırlıkları (mg). Aynı gelişim safhasındaki farklı harfler istatistiksel olarak önemlidir.

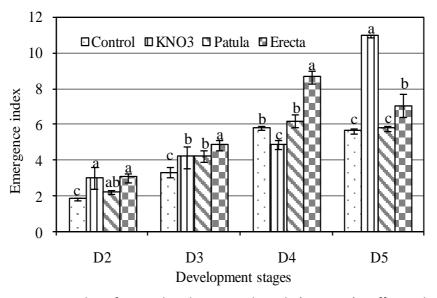


Figure 3. Emergence index of primed and unprimed seeds (P > 0.05). Different letter in same development stage is statically significant.

Şekil 3. Prime edilmiş ve edilmemiş tohumların çıkış indeks değerlerindeki değişimler. Aynı gelişim safhasındaki farklı harfler istatistiksel olarak önemlidir.

In general, seaweed (Demir et al., 2006; Liu et al., 2011; Matysiak et al., 2011) is often utilised as an organic seed priming material. Moreover, different plant materials, such as Moringa oleifera (Basra et al., 2011), Melia azedarach, eucalyptus (Mehta et al., 2010), propolis, maize grain extracts (Semida and Rady, 2014) and grapefruit juice (Szopinska, 2011), have been used to enhance seed germination and emergence in recent years. However, the literature review did not reveal any studies on marigolds, extremely viable organic flowers, as priming materials in C. baccatum. These flowers can be used as an easily gathered substitute priming material, with a simple application method (Mavi et al., 2013; Mavi, 2013; Mavi, 2014).

The flowers of T. patula and T. erecta contain sugar, Gallic acid, lutein, vitamins, amino acids and terpenoids (Vasudevan et al., 1997). Semida and Rady (2014) reported that terpenoids are considered as the precursors of many phytohormones (particularly, gibberellins), which are necessary for growing plants. Thus, these compounds were demonstrated as highly effective priming agents in this study, and this effectiveness has been recently confirmed for different species (Mavi et al., 2013; Mavi, 2013; Mavi, 2014).

uniformed emergence and Early germination were observed in D4 and D5 stage seeds compared with D3, D2 and D1 stage seeds. Patula and Erecta priming presented the best effects on MGT and the germination index at the D2 and D3 stages. The results of the present study support the findings of Mavi et al. (2013), Vidigal et al (2011) and Nascimento et al. (2011), who reported the early and increased germination of primed pepper seeds. Similar effects were observed with the Patula-primed seeds of different species, such as ornamental plants (Mavi, 2013) and eggplant (Mavi, 2014). Similarly, Demir and Mavi (2003) indicated that treatment extended seed quality in immature eggplant seeds compared with mature seeds, consistent with the results of the present study.

Priming reduced MET and increased seedling emergence and fresh weight in development stages of C. baccatum var. pendulum. The greatest benefit of priming was observed for seeds harvested at the D2 D3 developmental stages. and Seeds harvested later (D4 and D5) showed higher emergence, emergence index and seedling fresh weights than less mature (D2 and D3) seeds. Priming showed smaller effects on more mature seeds. The improved effect of priming with KNO<sub>3</sub>, PEG and seaweed extract on the emergence of different Capsicum species explains previous findings concerning the germination of pepper seeds at low temperatures under laboratory conditions (Sachs et al., 1980; Demir et al., 2006; Demir and Mavi, 2008].

This positive effect of priming was clearly reflected in subsequent seedling fresh weights, consistent with the observations of Mavi et al. (2013) in pepper seeds. A vigorous seed can produce a better seedling fresh weight at different development stages, particularly stages D2 and D3, compared with non-vigorous seeds.

The emergence index was higher with *Erecta* priming compared with control seeds, except at stage D5, consistent with the results of Mavi et al. (2013) in *C. annuum* cv. Sena and Mavi (2014) in eggplant.

## Conclusions

Consequently, to determine the correct time of seed harvest to obtain the highest efficiency germination and establish emergence conditions, C. baccatum pepper seeds should be harvested at the D4 and D5 stages. In addition, when the seeds are harvested at earlier stages, Patula, Erecta and KNO<sub>3</sub> priming can be applied to increase seed quality. Patula, Erecta and KNO<sub>3</sub> priming effectively increased germination, emergence and the seedling fresh weight at different maturity levels of C. baccatum pepper species. Particularly, Patula and Erecta are organic priming agents that can be used in organic systems. The results of this study suggests that organic priming with dry flowers of marigold is a simple, easy, inexpensive and eco-friendly approach and has a significant effect in both improving the emergence, and in the repair of undeveloped seeds. From the finding of the present study, it has been also suggest that investigation of *Patula*, *Erecta* herbal tea to develop fungicidal seed treatments should be further investigated. However, further comprehensive studies on the effects of chemical and organic priming agents will be beneficial for other vegetables seeds.

#### Acknowledgements

The author would like to thank Mustafa F. Mavi (Purdue University, USA) for assistance in English language, grammar and writing. The author would also like to thank the Scientific Research Project Directorate of the University of Mustafa Kemal for financial support (Project number: 248).

## References

- Basra SMA, Iftikhar MN, Afzal I, 2011. Potential of moringa (*Moringa oleifera*) leaf extract as priming agent for hybrid maize seeds. Int. J. Agri. Biol. 13: 1006-1010.
- Demir I, Ellis RH, 1994.The effect of priming on seed germination and longevity of sequentially harvested pepper seed lots. Turkish J. Agric. For. 18: 213-217.
- Demir I, Oztokat C, 2003. Effect of salt priming on germination and seedling growth at low temperatures in watermelon seeds during development. Seed Sci. Tech. 31: 765–770.
- Demir I, Mavi K, 2003. Effect of controlled hydration treatments on storage longevity of aubergine seeds during development. Isr. J. Plant Sci. 51: 291-295.
- Demir I, Mavi K, 2008. Effect of salt and osmotic stresses on the germination of pepper seeds of different maturation stages. Braz. Arc. Bio. Tech. 51(5): 897-902.
- Demir N, Dural B, Yıldırım K, 2006. Effect of seaweed suspansions on seed germination of tomato, pepper and aubergine. J. Biol. Sci. 6(6): 1130-1133.

Ellis RH, Roberts EH, 1980. Towards a rational

basis for testing seed quality, In: Seed Production, P.D. Hebblethwaite (ed.). London, Butterworths, 605-635

- George RAT, 1985. Vegetable Seed Production. Longman, London.
- Gerson R, Honma S, 1978. Emergence response of the pepper at low soil temperature. Euphytica 27: 151-156.
- Groot SPC, van der Wolf JM, Jalink H, Langerank CJ, van den Bulk RW, 2004. Challenges for the production of high quality organic seeds. Seed Test. Int. 127: 12-15.
- Jarret RL, 2007. Morphologic variation for fruit characteristics in the USDA/ARS *Capsicum baccatum* L. germplasm collection. HortScience 42(5): 1303-1305.
- Liu G, Wang Q, Liu X, 2011. Promotive effect of *Nostoc commune* Vauch. water extract on seed germination of *Gentiana dahurica* Fischer. Grass. Sci. 57(2): 116–118.
- Maguire JD, 1962. Speed of germination-aid in selection and evaluation for seedling emergence and vigor. Crop Sci. 2: 176-177.
- Matysiak K, Kaczmarek S, Krawczyk R, 2011. Influence of seaweed extracts and mixture of humic and fulvic acids on germination and growth of *Zea mays* L. Acta Sci. Pol. Agricultura 10(1): 33-45.
- Mavi K, 2014. Use of extract from dry marigold (*Tagates* spp.) flowers to prime eggplant (*Solanum melongena* L.) seeds. Acta Sci. Pol. Hortorum Cultus 13(4): 3-12.
- Mavi K, 2013. A new priming agent for different ornamental plant species: *Tagates patula*. MKU Journal of Agricultural Faculty 18(2): 15-22.
- Mavi K, Atak M, Atış I, 2013. Effect of organic priming on seedling emergence of pepper under salt stress. Soil-Water Journal 2(2/1): 401-408.
- Mehta DK, Kanwar HS, Thakur AK, Thakur KS, 2010. Influence of organic seed priming on germination and seedling quality in bell pepper (*Capsicum annuum* L.). J. Hill Agri. 1(1): 85-87.
- Nascimento WM, Silva PP, Justine EV, Freitas RA, 2011. Physiological seed quality and stand establishment of hot pepper (*C.*

*baccatum* var. *pendulum*) under tropical conditions. Acta Hort. 898: 307-310.

- Olouch MO, Welbaum G, 1996. Viability and vigor of osmotically prime muskmelon seeds after nine years of storage. J. Amer. Soc. Hort. Sci. 121(2): 408-413.
- Pagamas P, Nawata E, 2008. Sensitive stages of fruit and seed development of chili pepper (*C. annuum* L. var. Shishito) exposed to high-temperature stress. Sci. Hort. 117: 21-25.
- Sachs M, Cantliffe DJ, Watkins JT, 1980. Germination of pepper seed at low temperatures after various pretreatments. Proceeding of the Florida State Hort. Soc. 93: 258-260.
- Sanchez VM, Sundstrom FJ, McClure GN, Lang NS, 1993. Fruit maturity, storage and postharvest maturation treatments affect

bell pepper seed quality. Sci. Hort. 54: 191-201.

- Semida WM, Rady MM, 2014. Presoaking application of propolis and maize grain extracts alleviates salinity stress in common bean (*Phaseolus vulgaris* L.). Sci. Hort. 168: 210-217.
- Szopinska D, 2011. Enhancement of Zinnia seeds by osmopriming and grapefruit extract treatment. Acta Sci. Pol. Hortorum Cultus 10(2): 33-47.
- Vasudevan P, Kashyap S, Sharma S, 1997. Tagetes: A multipurpose plant. Bioresource Technology 62: 29-35.
- Vidigal DS, Dias DCFS, Dias LAS, Finger FL, 2011. Changes in seed quality during fruit maturation of sweet pepper. Scientia Agricola 68(50): 535-539.